

Lifting column

D-series

D12 D23



Description

The D-series lifting column with dual hall sensors is the optimal choice for light industrial and furniture applications. Available in two variants: D12, compatible with RK Rose+Krieger's profile system, and the more compact D23 model. With various stroke lengths, the D-series is engineered to meet your specific needs.



Short lead times

Very robust

Long lifetime

Features

Push
Cable out large tube
Dual hall sensors
Limit switches

Options

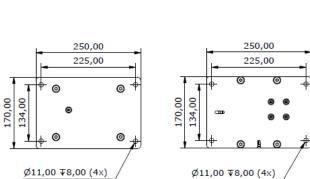
Standard or contour plates Cable exit long/short side on large tube Cable exit small tube on D12

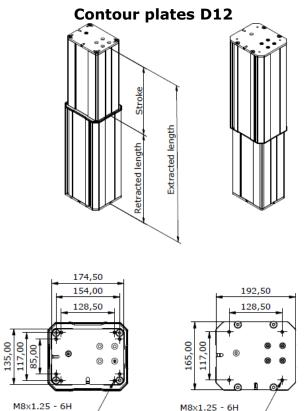
Technical data

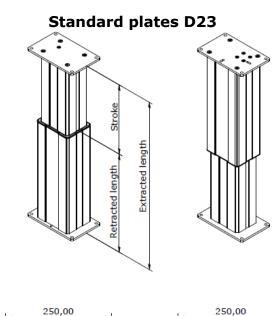
	SD-DS23/SD-DS12	SD-DR23/SD-DR12	SD-CR23/SD-CR12
Force, max push*	1.500 N	2.500 N	4.000 N
Self-locking force**	1.500 N	2.500 N	4.000 N
Speed at max force with compact-3 or SMARTneo	20 mm/s	10 mm/s	5 mm/s
Stroke, S	50 mm to 500 mm in steps of 50 mm		50 mm to 400 mm in steps of 50 mm
Retracted length, R	D23: R = S + 205 mm, D12: R = S + 170 mm		
Duty cycle [%]	10 % (1 min ON / 9 min OFF)		
Voltage	24 VDC		
Ambient temp	+10°C to +40°C		
Current at max force	4,5 A	4 A	4,5 A
IP Class	IP 20		

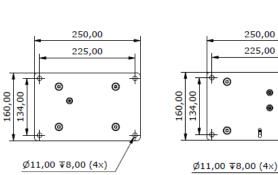
^{*} See diagrams on page 3
** Only applied when connected by short circuit

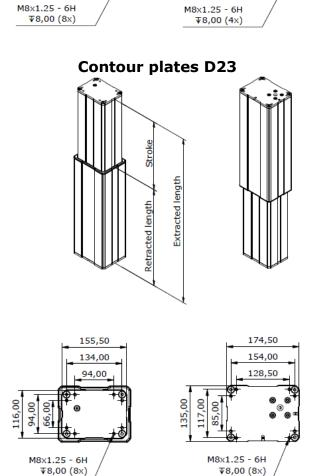
Technical drawings Standard plates D12 Extracted length Retracted length





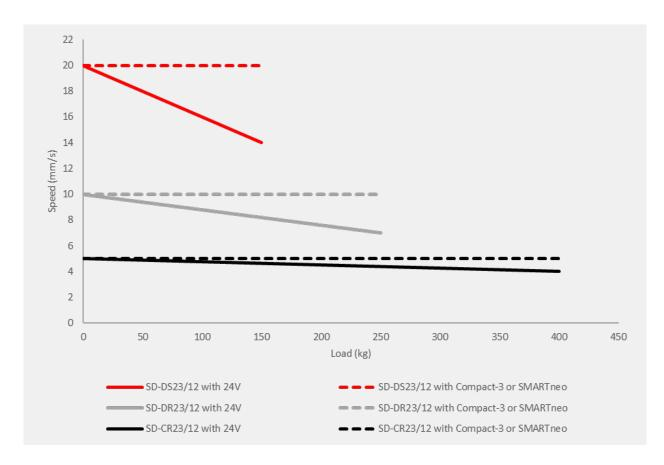






0

Speed/Load-diagram



Recommended control units

Compact-3



Maximum-efficiency SMPS
230VAC (EU) or 120VAC (US) versions
24V - 33V output
3 motor exits (max 5-8A/motor exit)
Cascading: connect up to 4 Compact-3
Control two motor groups separately with the same control unit



Cost-effective SMPS
230VAC (EU)
24V-33V output
2 motor exits (max 5A/motor exit)
Cascading: connect up to 2 SMARTneo
Control two motor groups separately with the same control unit

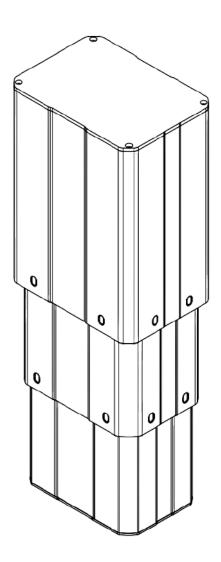
Ordering key

Actuator Type	□ S – Single Lead screw
S	
Profile Series	□ D – D-Series
D	
Ī	
Motor type	☐ C – Gammadrive 35:1
С	□ D – Gammadrive 34:2
Lead	□ R − T14x3
Screw type	□ S – T14x6
R	
Profile no.	D-Series Profile
From-To	□ 1 – 193x165mm
12	□ 2 – 175x135mm
12	□ 3 – 156x116mm
Stroke	50-500 in steps of 50 mm [mm]
Length	
100	
Retracted	R = S + 170 mm [mm]
Length	
270	
Plates	☐ 1 – Standard plates
1	☐ 2 – Contour plates
Т	☐ 3-9 – Custom

X2 Technology – The Customizer

Before use of products, see general terms & conditions and operating manuals. Lifetime and suitability are depending on application and must therefore be tested by each user. Specifications subject to change without prior notice. All components in this datasheet are property of Phoenix Mecano AB and may therefore not be used without permission.

Copyright © Phoenix Mecano AB 2024.01



Phoenix Mecano AB



+46 470 717950



info@phoenix-mecano.se



www.phoenix-mecano.se

